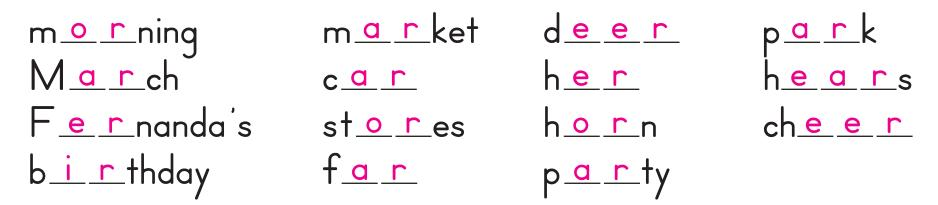
1 Look at the story on page I7. Complete the words.

Anq <u>e</u> lo	c <u>are</u>	bott <u>o</u> m	carr <u>o</u> t
Ang <u>e</u> lo an <u>i</u> m <u>a</u> ls	pr_o_tect	broth <u>e</u> r	wat <u>e</u> r
fath <u>e</u> r	ch <u>air</u> s	b <u>a</u> nan <u>a</u>	sist <u>e</u> r
parr <u>o</u> t	newspap <u>e</u> rs	p <u>e a r</u>	

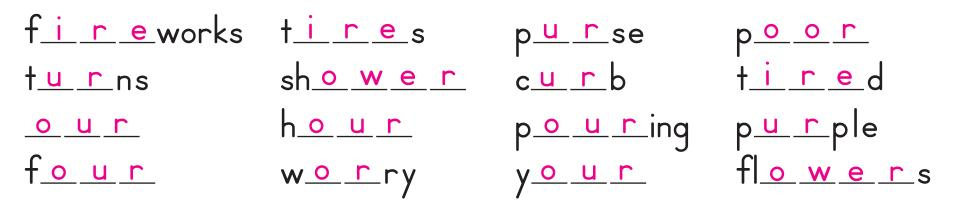
a/e/i/o/u	er / or	air / are / ear
Anqelo	father	care
Angelo animals	newspapers	chairs
parrot	brother	pear
protect	water	
bottom	sister	
banana		
carrot		





ar	or	ear / eer	ir / ear / er
March	morning	deer	Fernanda's
market	stores	hears	birthday
car far party park	horn	cheer	her

1 Look at the story on page 29. Complete the words.



ur / or	our / oor	ire	our / ower
turns	four	fireworks	our
worry	pouring	tires	shower
purse	your	tired	hour
curb purple	poor		flowers

1 Look at the story on page 37. Complete the words.

Ste <u>p h</u> an	pour <u>s</u>	take <u>s</u>	fork
want <u>s</u>	<u>squ</u> are	<u>ph</u> otogra <u>ph</u>	taste <u>s</u>
need <u>s</u>	smell <u>s</u>	<u>p</u> hones	aw <u>fu</u> l
<u>s q u</u> ash	delici <u>o u s</u>	Eelicia	
wonder <u>ful</u>	bake <u>s</u>	give <u>s</u>	
stir <u>s</u>	<u>qu</u> ickly	enorm <u>o u s</u>	



	S						
s as in eats	s as in <i>reads</i>	es	ful	ous	qu	squ	f / ph / gh
wants bakes takes tastes	needs stirs pours smells gives	n/a	wonderful awful	delicious enormous	quickly	squash square	Stephan photograph phones Felicia fork

1 Look at the story on page 43. Complete the words.

Au <u>nt</u>	chipmu <u>n k</u>	mu <u>n ch</u>	h
<u>G</u> iada	he <u>d</u> qehoq	sa <u>n d</u> wiches	_
Gaia	girls	lar <u>g</u> e	f
Cali <u>n d</u> a	_g_et	te <u>n t</u>	
sea <u>r ch</u>	bra <u>n c h</u> es	w <u>h</u> isper	



				9				
nd	nk	nt	g as in goat	g as in giraffe	silent d	silent <i>h</i>	nch	rch
Calinda sandwiches friend	chipmunk	Aunt tent	Gaia girls get giggle	Giada large huge	hedgehog	whisper	branches munch	search

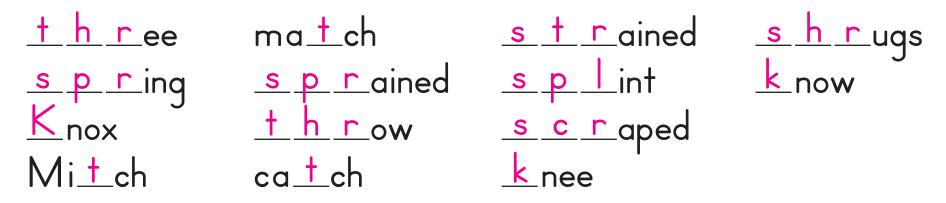
Unit 6 Worksheet

1 Look at the story on page 49. Complete the words.

Cesar	<u>s</u> alad	Un <u>cle</u>	<u>_</u> orrect
<u>c</u> erea	lit <u>† e</u>	Carlos	qiq <u>g e</u> s
noo <u>d e</u> s	terri <u>b e</u>	<u>s</u> ure	unbelieva <u>ble</u>
ap <u>ple</u> s	trou <mark>b e</mark>	<u>s</u> ome	ni <u>c</u> e
scram <u>ble</u> d	ta <u>ble</u>	chee <u>s</u> e	

l	e	S	С
ble scrambled, terrible, trouble, table, unbelievable	cle Uncle	s as in soda salad, some	c as in cake Carlos, correct
dle noodles	gle giggles	s as in cheese cheese	c as in <i>cereal</i> Cesar, cereal, nice
ple apples	tle little	s as in <i>sugar</i> sure	

1 Look at the story on page 57. Complete the words.



Say the words from Activity I. Write them in the correct column.

spr	spl	str	scr	shr	thr	silent <i>k</i>	silent t
spring	splint	strained	scraped	shrugs	three	Knox	Mitch
sprained					throw	knee	match
1						know	catch

2

Unit 8 Worksheet

1 Look at the story on page 63. Complete the words.

Daiyu	text <u>e</u> d	arriv <u>e d</u>	want <u>e d</u>
bro <u>th</u> er's	invita <u>t i o n</u> s	<u>t h</u> ree	carri <u>e d</u>
bir <u>t h</u> day	color <u>e d</u>	<u>† h</u> ey	<u>t h</u> e
ma <u>d</u> e '	decora <u>tion</u> s	play <u>e d</u>	<u>d</u> elicious
deci <u>sion</u>	bak <u>e d</u>	danc <u>e d</u>	<u>t h</u> ank
celebra <u>t i o n</u>	wrapp <u>ed</u>	<u>t h</u> en	



tion	sion	ed			th		
		ed as in <i>walked</i>	ed as in listened	ed as in shouted	th as in <i>mother</i>	th as in <i>bath</i>	d
celebration invitations decorations	decision	baked wrapped danced	colored arrived played carried	texted wanted	brother's they then the	birthday three thank	Daiyu made delicious

Unit 9 Worksheet

1 Look at the story on page 69. Complete the incomplete words.

adven <u>ture</u>	herd	ei <u>g h</u> t	deli <u>g h</u> tful
<u>₩</u> rong	trees	rode	dou <u>g h</u> nuts
pants	ate	aunt	backpacks
bees	na <u>ture</u>	road	ants
snacks	heard	ant	

silent W	silent g	sure	ture	Rhyming words	Words with the same sound	
wrong	doughnuts delightful eight	n/a	adventure nature	adventure, nature bees, trees snacks, backpacks ants, pants	rode, road heard, herd ate, eight aunt, ant	